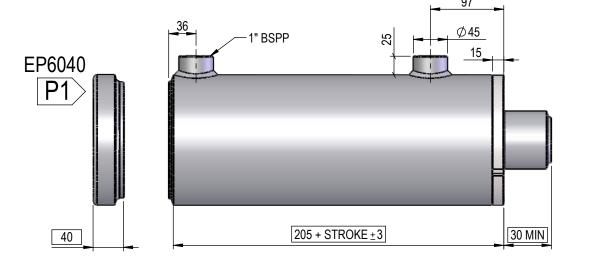


NI SERIES 3.5" ROD

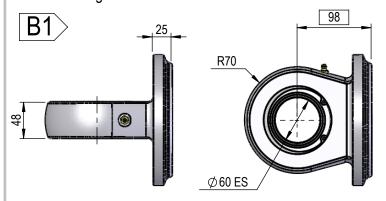




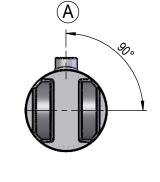
DIMENSIONS IN BOXES TO BE USED FOR BUILD LENGTH

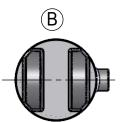
SPHERICAL BEARING

SB-600-60 HS = 26645 kg

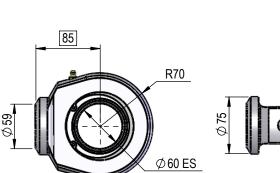



PORT POSITION





SPHERICAL BEARING





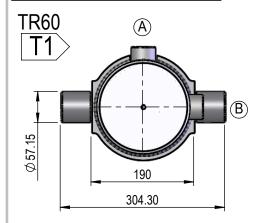
SBR60

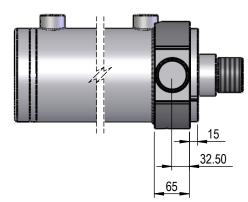
B1

HS = 26645 kg

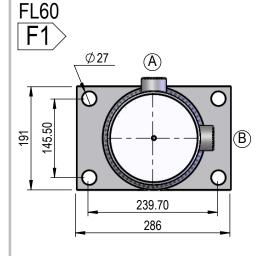
NI SERIES 6" BORE OR 3.5" ROD

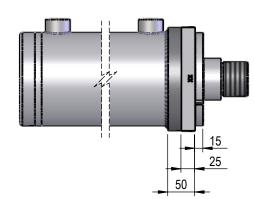
TRUNION MOUNT





FLANGE MOUNT



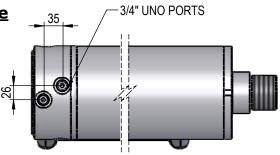


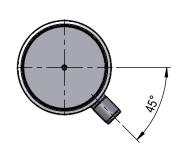


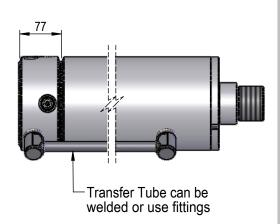
INTERNAL VALVE OPTIONS

<u>Double Counterbalance Valve</u> Valve cavity Sun T11A 60Lt Pilot operated check valves

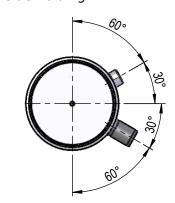
60Lt Counterbalance Valves

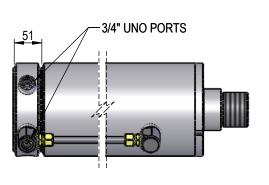






Single Counterbalance Valve Valve cavity Sun T11A 60Lt Pilot operated check valve 60Lt Counterbalance Valve Base side holding





THIS DRAWING AND THE INFORMATION IT CONTAINS IS THE PROPERTY OF NORDON HYDRAULICS PTY LTD AND MAY NOT BE USED FOR ANY PURPOSE WITHOUT WRITTEN AUTHORISATION FROM THE COMPANY. DRAWINGS SUBJECT TO CHANGE WITHOUT NOTICE. ESCE