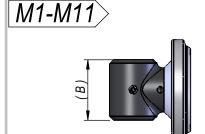
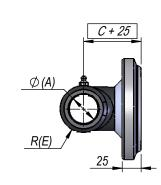
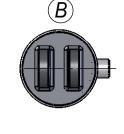


MALE LUG ROD PIN-EYE (E1-E11) + EP4525





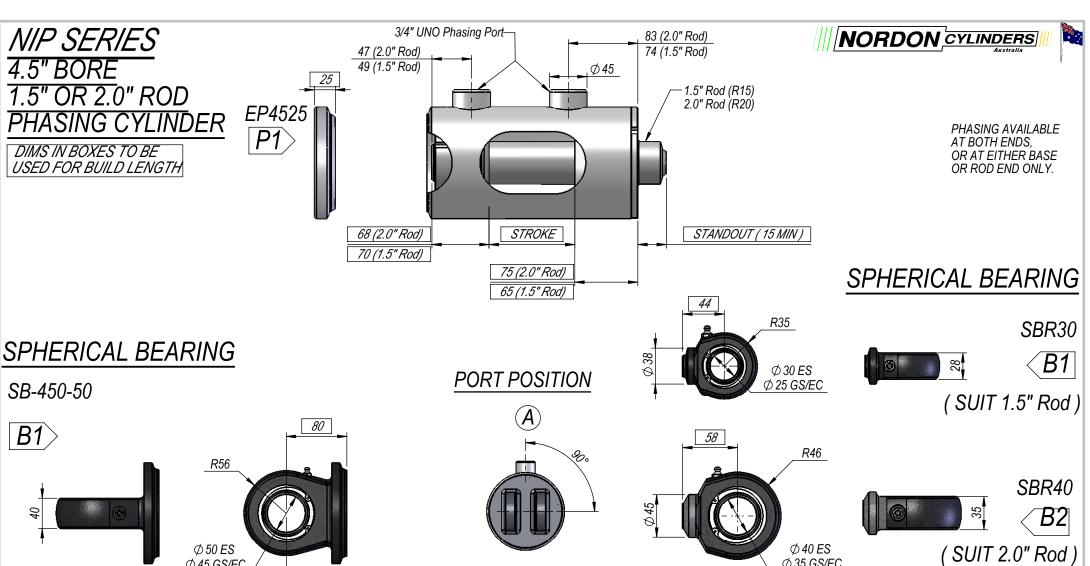


ROD END PIN EYE DIMENSIONS						
Α	В	С	D	E	PART NUMBER	CODE
25.4	50	48	1.125"-UNF	25	EC10I50M11I	E5
25.4	60	48	1.125"-UNF	28.5	EC10I60M11I	E6
25.4	74	51	1.125"-UNF	20	EC10I51M74M	E7
25.4	90	51	1.125"-UNF	20	EC10I51M90M	E8
25.4	128	51	1.125"-UNF	20	EC10I51M128M	E9
31.75	50	48	1.125"-UNF	28.5	EC12I50M11I	E10
31.75	60	48	1.125"-UNF	28.5	EC12I60M11I	E11
31.75	60	51	1.5"-UNF	31	EC12I60M15I	E4
38.1	80	51	1.5"-UNF	31	EC15 80M15	E1

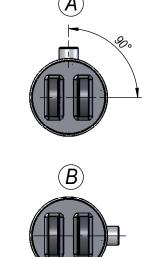
NOTE: ALL THREADS MACHINED TO 2A/B SPECIFICATION.
ALL PIN HOLES MACHINED TO D9 TOLERANCE.

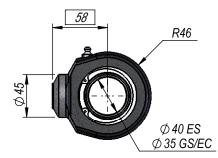
THIS DRAWING AND THE INFORMATION IT CONTAINS IS THE PROPERTY OF NORDON HYDRAULICS PTY LT AND MAY NOT BE USED FOR ANY PURPOSE WITHOUT WRITTEN AUTHORISATION FROM THE COMPANY.

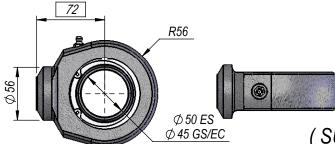
STD. CLOSED/OPEN ± 3mm











SBR50 **B**3

(SUIT 2" Rod)

ALL THREADS MACHINED TO 2A/B SPECIFICATION ALL PIN HOLES MACHINED TO D9 TOLERANCE.

STD. CLOSED/OPEN ± 3mm